VITA | Fireplaces

North American Designed & Manufactured by **CF + D** | custom fireplace design



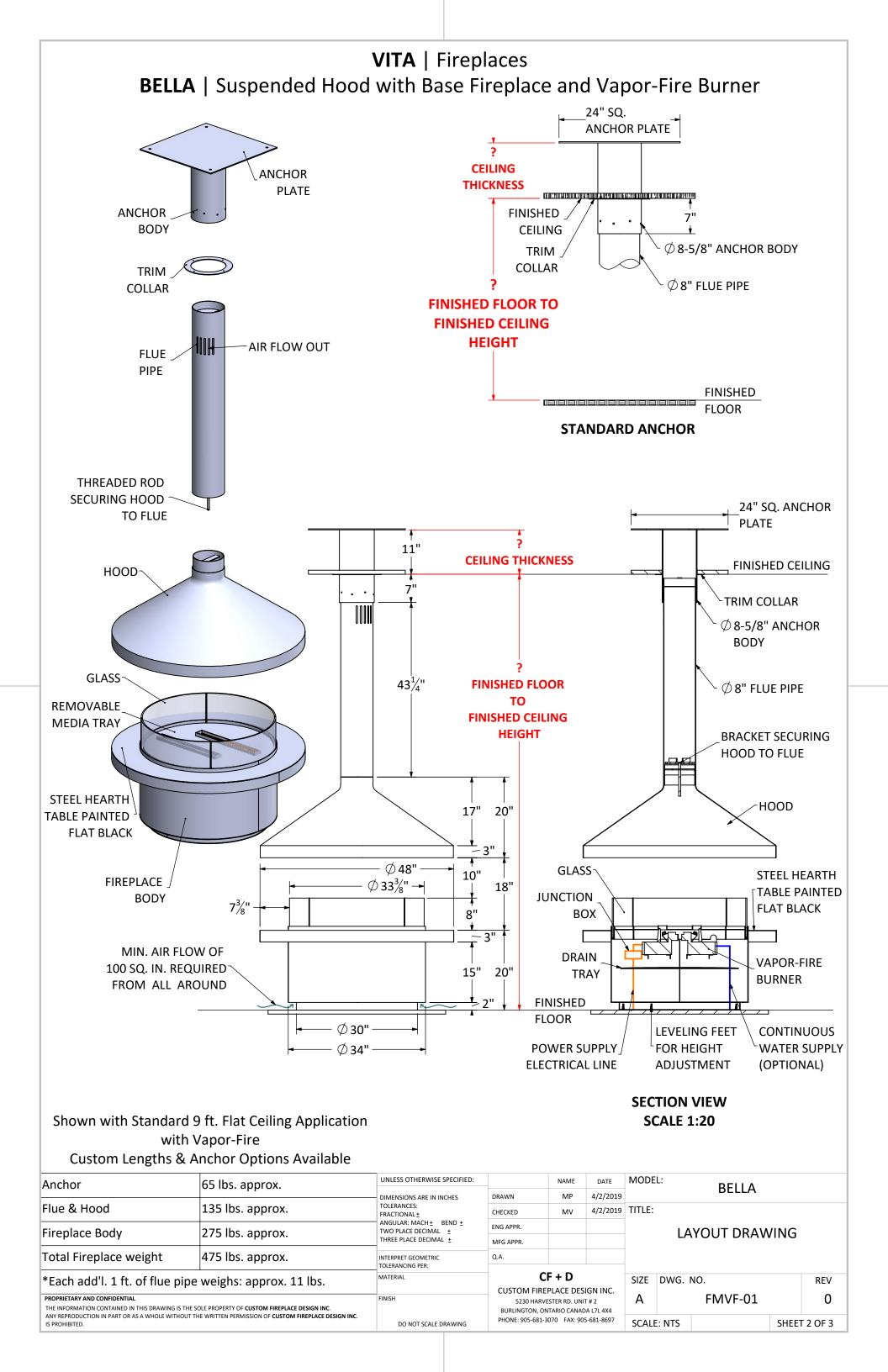
BELLA | Suspended Hood with Base Fireplace and Vapor-Fire Burner

LAYOUT DRAWING

04/02/19

CF + D | custom fireplace design

www.customfireplacedesign.com

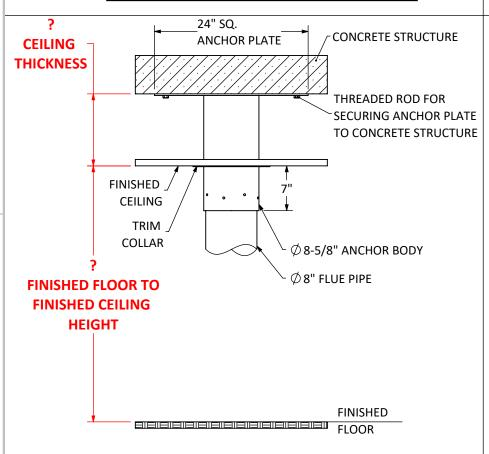


PLOOR/ROOF ABOVE ANCHOR PLATE PINISHED CEILING TRIM COLLAR TRIM COLLAR TRIM SQ. ANCHOR PLATE FINISHED CEILING TRIM COLLAR TO FINISHED FLOOR TO FINISHED CEILING HEIGHT

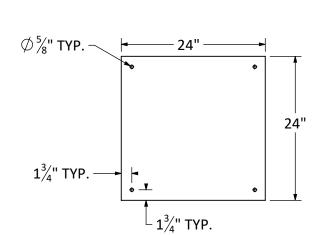
24" SQ. **CONCRETE STRUCTURE** ANCHOR PLATE CEILING **THICKNESS** THREADED ROD FOR SUSPENDING ANCHOR PLATE FROM CONCRETE STRUCTURE FINISHED _ **CEILING** TRIM COLLAR \emptyset 8-5/8" ANCHOR BODY **FINISHED FLOOR TO** Ø8" FLUE PIPE **FINISHED CEILING HEIGHT FINISHED** FLOOR

OPTION A - SLOPED DROP FROM ABOVE

FLOOR



OPTION C - ATTACHED BELOW CONCRETE



OPTION B - SUSPENDED FROM CONCRETE

ANCHOR PLATE
24" SQ. x 0.25" THK.

VITA | Fireplaces

FINISHED

BELLA | Suspended Hood with Base Fireplace and Vapor-Fire Burner Product Information

management.

CUSTOM ANCHOR OPTIONS AVAILABLE

- Vapor-Fire burner technology
- Realistic flame without heat
- No venting requirements
- Safe to the touch
- Fueled by regular tap water
- 120 Volt 15 Amp-GFCI
- Main electrical and optional continuous water line to feed from floor to junction box located inside fireplace base.
- All fireplaces come in black matte finish
- Custom colors and patina finishes available
- Heat available, most models

North American Designed & Manufactured by CF + D | custom fireplace design

PROPRIETARY AND CONFIDENTIAL

THE INFORMATION CONTAINED IN THIS DRAWING IS THE SOLE PROPERTY OF CUSTOM FIREPLACE DESIGN INC.
ANY REPRODUCTION IN PART OR AS A WHOLE WITHOUT THE WRITTEN PERMISSION OF CUSTOM FIREPLACE DESIGN INC.

WATER SOURCE OPTIONS

OPTION 1: Plumbed-In to main source water line, ½" reduced to ¼" factory set connection.

OPTION 2: Removable 1L container for manual fill

approx. 8-10 hour burn time.

Recommended : Leak detection sensor for potential leak

Note: Exact measurements may vary $\pm \frac{1}{2}$ ".

UNLESS OTHERWISE SPECIFIED:		NAME	DATE	MODE	EL:				
DIMENSIONS ARE IN INCHES TOLERANCES: FRACTIONAL ± ANGULAR: MACH ± BEND ± TWO PLACE DECIMAL ± THREE PLACE DECIMAL ± INTERPRET GEOMETRIC	DRAWN	MP	4/2/2019		BELLA				
	CHECKED	MV	4/2/2019	TITLE:					
	ENG APPR.								
	MFG APPR.			CUSTOM ANCHOR OPTIONS					
	Q.A.								
TOLERANCING PER:	05 . 0								
MATERIAL	CF + D CUSTOM FIREPLACE DESIGN INC. 5230 HARVESTER RD. UNIT # 2 BURLINGTON, ONTARIO CANADA L7L 4X4		SIZE	DWG. NO.		REV			
FINISH			Α	FMVF-01		0			
DO NOT SCALE DRAWING	PHONE: 905-681-3070 FAX: 905-681-8697			SCAL	F · NTS		SHEET	3 OF 3	